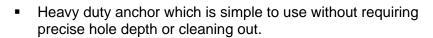
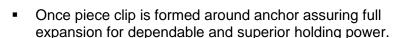
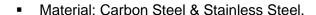


Product Data Sheet

WEDGE ANCHOR









PRODUCT CODE	ANCHOR SIZE	MIN THREAD LENGTH	MIN EMBEDMENT	MAX FAST THICKNESS	PULL OUT LOAD (KN)₁
53112008	M12 x 80	35	50	20	24.516

 $_{
m 1}$ The test values obtained using C20-C30 concrete (no aggregate). A safe working load should not exceed 25% of stated values.

Disclaimer: Every reasonable effort has been made to ensure that this document is correct at the time of printing. Sure-Fast Industrial Fasteners makes no warranty, expressed or implied, regarding the accuracy of the data or the results to be obtained from the use thereof. The information is supplied solely for your information and consideration and it is the responsibility of the user to comply with all applicable federal, state and local laws and regulations.

